

Update on National Bowel Cancer Audit

Clinical Effectiveness Unit

Royal College of Surgeons of England

Kate Walker
Jan van der Meulen
Nigel Scott
Kimberley Greenaway
Jason Smith

- 1. Strengths and weaknesses of NBOCAP
- 2. Changes over time
- 3. New for 2013 Annual Report

- 1. Strengths and weaknesses of NBOCAP
- 2. Changes over time
- 3. New for 2013 Annual Report

Strengths and weaknesses

Strengths

- Most complete source of clinical information on bowel cancer patients in E&W
 - e.g. Cancer stage
 ASA grade
 surgical urgency
 surgical access
- Case-ascertainment high 86% and improving
- Data completeness of risk-adjustment items high in patients resected

but varies between trusts

Strengths and weaknesses

Strengths (cont)

- Linked to HES and PEDW for patient follow-up e.g. stoma reversal unplanned readmissions
- Provides national picture of care and outcomes in E&W
- Provides feedback to trusts & networks
 - → quality improvement

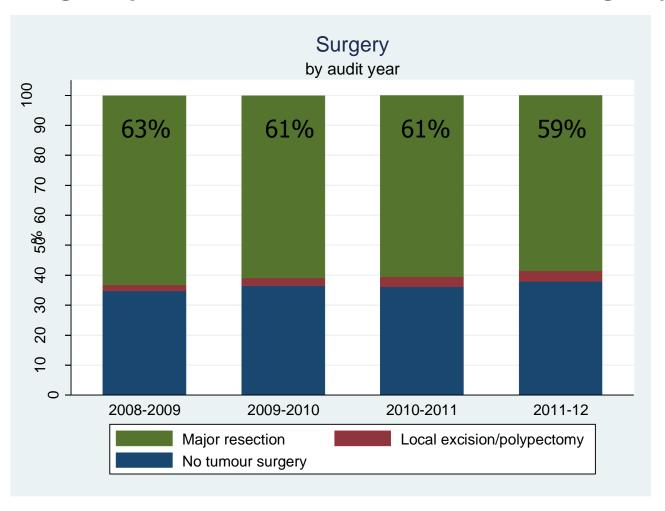
Strengths and weaknesses

Weaknesses & future solutions

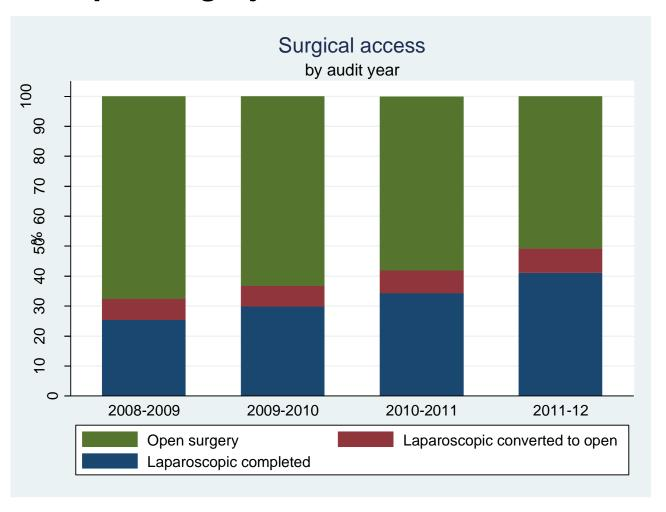
Weaknesses	Future solutions	
Little info on non-surgical treatment e.g. chemo /radiotherapy	Future linkage to the Radiotherapy and Chemotherapy Datasets	
Non-resected patients not well described	Redesign Audit dataset & link to existing data	
No information collected on patient experience		
End of life care not described		
Data upload is laborious and not clinician-led	Development of Clinician Entry Platform	

- 1. Strengths and weaknesses of NBOCAP
- 2. Changes over time
- 3. New for 2013 Annual Report

% getting major resection has decreased slightly



Laparoscopic surgery has increased



Postoperative mortality has decreased

	2008-09	2009-10	2010-11	2011-12
Patients undergoing major resection	22,972	27,344	28,422	29,445
Died within 90 days of surgery	876	959	901	784
%	6.1	5.8	5.3	4.5

Postoperative mortality has decreased

- Better selection of patients for major resection?
 - but wider use of local excision / polypectomy
- Wider use of laparoscopic surgery?
- Better perioperative care?
- Something else???

- 1. Strengths and weaknesses of NBOCAP
- 2. Changes over time
- 3. New for 2013 Annual Report

- Due to be published 1 July 2013
- More focussed report
- More feedback to trusts
 - 2-year mortality
 - unplanned readmissions
 - 18-month stoma rate
 - 90-day mortality
 - % getting major resection
 - % getting laparoscopic attempted
- Also coming this year surgeon-level outcomes
 Separate from annual report

outlier feedback

- Due to be published 1 July 2013
- More focussed report
- More feedback to trusts
 - 2-year mortality
 - unplanned readmissions
 - 18-month stoma rate
 - 90-day mortality
 - % getting major resection
 - % getting laparoscopic attempted
- Also coming this year surgeon-level outcomes
 Separate from annual report

outlier feedback

18-month stoma rate

• Overall 18-month stoma rate **51%**Rectal cancer patients having major resection 1 Apr 09 – 31 Mar 2011

Audit data linked to HES/PEDW

Procedure	% patients	% getting stoma	% stomas reversed	% with stoma at 18 months
APER	23	100	0	100
Hartmann's	6	100	4	96
AR	68	77	61	30

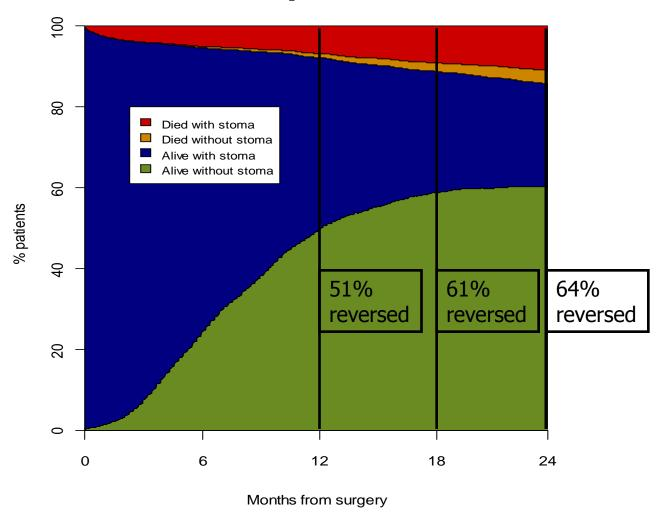
18-month stoma rate

• Overall 18-month stoma rate **51%**Rectal cancer patients having major resection 1 Apr 09 – 31 Mar 2011

Audit data linked to HES/PEDW

Procedure	% patients	% getting stoma	% stomas reversed	% with stoma at 18 months
APER	23	100	0	100
Hartmann's	6	100	4	96
AR	68	77	61	30

Stoma reversal / death after AR



Update on National Bowel Cancer Audit

Comments welcomed